Paradise Valley Mall

4568 E. Cactus Rd., Phoenix, AZ 85032



Tenant Design Criteria

Section **gi** General Information Criteria Updated: November 2009



4568 E. Cactus Rd., Phoenix, AZ 85032

ADDENDUM LOG

October, 2009
Updated to current layout

November, 2009
Revised per TC AVP Comments



4568 E. Cactus Rd., Phoenix, AZ 85032

TABLE OF CONTENTS

GENERAL MALL INFORMATION

Mission Statement gi4

Vicinity Map, Site Plan, Design Key Plan gi5-gi7

Center Views gi8

Contact Directory, Mall Contractors gi9-gi10

Building Type & Code Information gi11

Glossary gi12-gi13

Condition of Premises, Field Conditions gi14

Tenant's Work Defined, Landlord's Work

Defined gi15

PLAN SUBMITTAL & APPROVAL PROCEDURES and

CONTRACTOR'S RULES & REGULATIONS

Paradise Valley Mall

4568 E. Cactus Rd., Phoenix, AZ 85032

MISSION STATEMENT

The retail environment is primarily influenced by two factors: 1) Overall setting (Mall common areas); and 2) Individual components (Tenant storefronts). Both affect the perception of Paradise Valley Mall as a prime retail establishment.

Generally, storefront design styles are the provenance of the Tenant. The Landlord provides input towards the full development of the design concept, promotes compatibility with adjacent Tenants and common areas and insures compliance with design criteria.

Criteria applicable to specific areas in the Mall specify certain requirements such as the extent of vertical and horizontal projections, the use of three-dimensional form and proper material use. These criteria are intended to provide a basis for all storefronts to present merchandise in an exciting, promotional fashion.

All areas exposed to public view are subject to a thorough design review and approval process by the Landlord. Tenants must address storefront and interior design, materials, colors, signage and lighting. Additionally, specific architectural criteria, applicable to various locations in the Mall, must be met.

These criteria act as a guide for the design of all work by Tenants in conjunction with the provisions of the Tenant's lease with the Landlord. Furthermore, these criteria are subject to revision by the Landlord and the Landlord's interpretation of these criteria is final and governing. All Tenants should refer to the Technical Criteria for electrical, mechanical, plumbing and life safety information.

Tenants are encouraged to express their own unique design statement within the parameters of the design criteria as outlined in this manual. The design criteria calls for a three-dimensional storefront that carries into the store sales area and is expressive of the merchandise sold.

National and regional "standard" storefront concepts are respected to the extent that they meet the design criteria. However, Tenants should be aware that some concept modifications might be necessary to comply with the Center criteria. The same is true for proposed designs that are overly similar

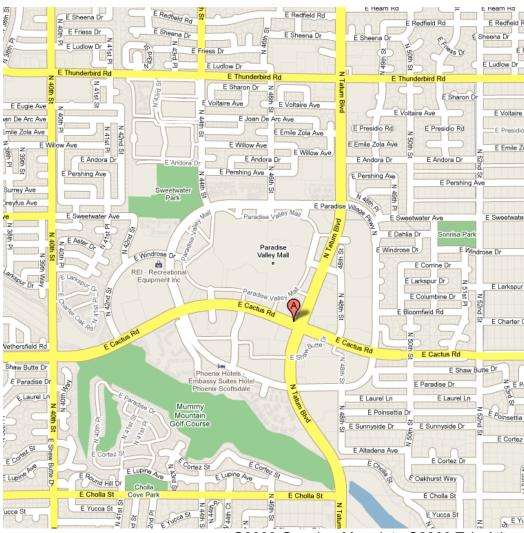
to a neighboring Tenant's storefront design. We wish to make the Mall as diverse and interesting as possible and enable each Tenant to make a singular statement with their design.

Three-dimensional opportunities afforded by the following criteria to emphasize creative and dynamic forms and designs. Storefront elements shall de-emphasize linear or boxy forms by the use of recesses, angles, curves, gables and material changes in both vertical and horizontal views.

Paradise Valley Mall

4568 E. Cactus Rd., Phoenix, AZ 85032

VICINITY MAP



©2009 Google - Map data ©2009 Tele Atlas

4568 E. Cactus Rd. Phoenix, AZ 85032 (602) 996-8840 Phone

Mall Hours

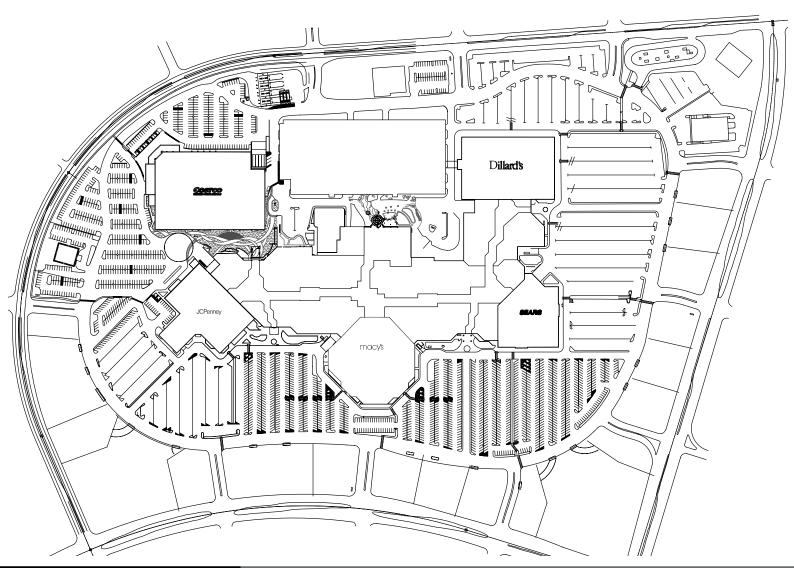
Monday - Saturday: 10:00 AM to 9:00 PM

Sunday: 11:00 AM to 6:00 PM



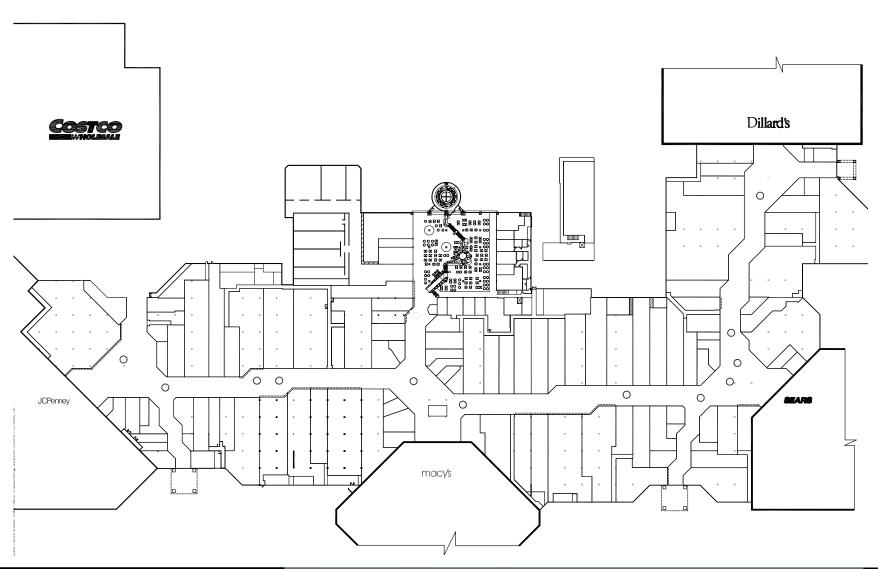
4568 E. Cactus Rd., Phoenix, AZ 85032

SITE PLAN



4568 E. Cactus Rd., Phoenix, AZ 85032

CENTER PLAN





4568 E. Cactus Rd., Phoenix, AZ 85032

INTERIOR CENTER VIEWS







Paradise Valley Mall

4568 E. Cactus Rd., Phoenix, AZ 85032

CONTACT DIRECTORY

Landlord/Owner:

The Macerich Company 401 Wilshire Blvd., Suite 700 Santa Monica, CA 90401 (310) 394-6000 Phone

Tenant Coordinator:

Garth Bryner 11411 N. Tatum Blvd. Phoenix, AZ 85028 (602) 953-6757 Phone (602) 953-6499 Fax

Health Department:

Maricopa County 1001 N. Central Phoenix, AZ 85004 (602) 506-6272 Phone

Building and Safety:

City of Phoenix- Development Services 200 W. Washington Phoenix, AZ 85003 (602) 262-7884 Phone

Fire Department:

City of Phoenix 150 S 12th St. Phoenix, AZ 85034 (602) 262-6771 Phone

Business Licensing:

City of Phoenix 251 W. Washington Phoenix, AZ 85003 (602) 262-6785 Phone

Local Utility Agencies:

ELECTRIC APS (602) 371-7171 Phone

GAS Southwest Gas (602) 861-1999 Phone

WATER City of Phoenix (602) 262-6251 Phone

SEWER City of Phoenix (602) 262-6551 Phone

TELEPHONE QWEST (800) 603-6000 Phone

Paradise Valley Mall

4568 E. Cactus Rd., Phoenix, AZ 85032

MALL REQUIRED CONTRACTORS

FIRE SPRINKLERS
Olympic Fire
Tim Paul
(602) 725-1940 Phone

FIRE ALARM
Pyroguard
Brad Parker
8034 E. Evergreen St.
Mesa, AZ 85207
(602) 705-9070 Phone

ELECTRICIAN (FOR FINAL CONNECTIONS)
Big T
Randy Topel
4031 W. Yorkshire
Glendale, AZ 85308
(602) 725-9085 Phone

ROOFING Roof USA 3401 W Adams Phoenix, AZ 85009 (602) 353-0098 Phone

DUMPSTER SERVICE Control Services Dave Janke (602) 996-7210 Phone ENERGY MANAGEMENT ICS (602) 454-6310 Phone

SIGN PLAN EXPEDITOR Theresa Hilner 200 W. Washington Phoenix, AZ 85003 (602) 256-4242 Phone

For expedited construction drawing review and building permit issuing, use the Annual Facilities Program.

Contact Daniel Fleming, Annual Facilities Program Manager or Tarenthea Baumgarner at: 438 W. Adams St.
Phoenix, AZ 85003
602-262-7501
tarenthea.baumgarner@phoenix.gov.

ENGINEERS OF RECORD

ENGINEER A V Schawn (602) 265-4331 Phone

NOTE:

Landlord reserves the right to require the Tenant to use certain contractors for specific types of construction. This list will be updated from time to time. Please verify your contractors with the Operations Manager during the pre-construction meeting.

Paradise Valley Mall

4568 E. Cactus Rd., Phoenix, AZ 85032

BUILDING TYPE

Single level regional shopping center of approximately 997,020 square feet of Gross Leasable Area.

Classification:

Covered center building type II-N construction, mercantile, with business, storage.

Occupancy Type: Mercantile

BUILDING CODE INFORMATION

The following is a general reference list of applicable codes. It is the sole responsibility of the Tenant's Architect, Engineer(s) and Contractor(s) to comply with all applicable federal, state, local codes and ordinances for their occupancy type.

Applicable Codes: IBC/ 2006

Note: Prior to the commencement of construction, building and other permits shall be obtained by Tenant and posted in a prominent place within the premises. All Tenant improvements must comply with governing building codes in effect at the time the application for the building permit is submitted. The Tenant is required to determine the jurisdiction and comply with all applicable code requirements. The Tenant shall secure their own building permits. All Tenants involved in food sales or service shall submit plans for review and approval by the local health department.



4568 E. Cactus Rd., Phoenix, AZ 85032

GLOSSARY

COMMON AREA

Any and all areas within the Mall, which are not leasable to a Tenant including public areas, service corridors, etc.

DEMISING WALLS

Common wall between individual Tenant spaces. The wall shall extend from the floor slab to the underside of the roof deck (This does not apply in every case). The demising walls are to maintain a one (1) or two (2) hour fire rating dependent upon the Tenant use and the governing codes.

DESIGN CONTROL AREA "DCA"/DISPLAY AREA

The DCA (Design Control Area) is all areas within the neutral frame and lease lines and areas designated for Tenant's storefront and sign locations. The DCA is measured from the leaseline or pop out/projected storefront, to a specific distance beyond the innermost point of closure "POC" of the premises and extends the full width and height of the Tenant's premises. The Tenant is responsible for the design, construction and all costs for work within the DCA. This area has been defined more explicitly in the Architectural Design portion of the Tenant Criteria.

HAZARDOUS MATERIALS

Any substance that by virtue of its composition or capabilities, is likely to be harmful, injurious or lethal. For example: asbestos, flammables, PCB's, radioactive materials, paints, cleaning supplies, etc.

LEASE LINE

Line establishing the limit of the leasable space. The Premises with all the Floor Area (GLA) provided in the Lease, including the pop out zone. Dimensions of the Tenant premises are determined in the following manner:

- A. Between Tenants: center line of demising wall.
- B. At exterior wall: to outside face of exterior wall.
- C. At corridor(s), stairwells, etc.: to corridor or stairwell side of wall.
- D. At service or equipment rooms: to service or equipment room side of wall.
- E. Neutral pier(s) are NOT subtracted from floor area.
- F. No deduction to the GLA shall be made for any ducts, shafts, conduits, columns or the like within the lease space unless such items exceed one percent (1%) of the GLA in which case the premises shall be subject to a remeasure at the Tenant's sole cost.

LEASE OUTLINE DIAGRAM "LOD"

At the Landlord's sole discretion, a Lease Outline Diagram (LOD) may be provided. The LOD shall show the legal extent of the Tenant premises as defined the Tenant Lease and shall include the "Pop out" Zone areas noted in these criteria. The Landlord makes no warranty as to the accuracy of anything shown or represented on the LOD and such information whether shown or not is the responsibility of the Tenant to field verify.



4568 E. Cactus Rd., Phoenix, AZ 85032

GLOSSARY (cont'd.)

NEUTRAL PIERS/NEUTRAL STRIP

A uniform frame separating the Tenant's storefront, which may or may not be provided by the Landlord.

POINT OF CLOSURE "POC"

A real or imaginary demarcation such as the center line of the Glass or any Entry Door(s) in their fully closed position.

RECESSED STOREFRONT

Any portion of the storefront located behind the lease line, the area between the lease line, the point of closure (POC) and the storefront shall be considered part of the design control area.

SERVICE CORRIDORS

A part of the common area used primarily for deliveries, employee entrance and fire exits for the Tenant space and generally not used by the public.

Paradise Valley Mall

4568 E. Cactus Rd., Phoenix, AZ 85032

CONDITION OF PREMISES

Upon the Delivery Date, Tenant shall accept delivery of the premises in an "As Is" condition and "With All Faults" and Landlord shall have no obligation to improve, remodel, alter or otherwise modify or prepare the premises for Tenant's occupancy except to the extent otherwise expressly stated in the Lease Documents. Tenant hereby represents each of the following:

- Tenant or its authorized representative has inspected the premises and has made all inquiries, tests and studies that it deems necessary in connection with its leasing of the premises.
- Tenant is relying solely on Tenant's own inspection, inquiries, tests and studies conducted in connection with and Tenant's own judgment with respect to, the condition of the premises and Tenant's leasing thereof.
- Tenant is leasing the premises without any representations or warranties, express, implied or statutory by Landlord, Landlord's agents, brokers, finders, consultants, counsel, employees, officers, directors, shareholders, partners, trustees or beneficiaries.
- 4. The Work to be completed by Landlord, "Landlord's Work" under the Tenant Lease shall be limited to that described in the foregoing sections.
- All other items of work not provided for herein, to be completed by Landlord, shall be provided by the Tenant at Tenant's expense and is herein referred to as "Tenant's Work".

FIELD CONDITIONS

- Tenant is required to inspect, verify and coordinate all field conditions pertaining to the premises from the time prior to the start of its store design work and the commencement of its construction. Any adjustments to the work arising from field conditions not apparent on drawings and other building documents shall receive written approval of Landlord prior to start of construction.
- Immediately following the installation by Landlord of metal stud framing defining the premises, the Tenant shall verify the accuracy of said installation and shall immediately advise Landlord of any discrepancies. Failure to so notify Landlord shall be deemed as acceptance by Tenant of said installation and layout.
- Landlord shall have the right to locate, both vertically and horizontally, utility lines, air ducts, flues, drains, clean outs, sprinkler mains and valves, and such other equipment including access panels for same, within the premises.
- Landlord's right to locate equipment within the premises shall include the equipment required by other Tenants. Landlord shall also have the right to locate mechanical and other equipment on the roof over the premises.



4568 E. Cactus Rd., Phoenix, AZ 85032

TENANT'S WORK DEFINED

"Tenant's Work" means all work of improvement to be undertaken upon the Premises (excluding Landlord's Work, if any), including, without limitation, all related documents, permits, licenses, fees and costs, all of which shall be at the sole cost and expense of Tenant. Tenant's Work shall include, without limitation, the purchase, installation and performance of the following:

- A. Engaging the services of a licensed architect ("Tenant's Architect") to prepare the Preliminary Documents, Construction Documents and the As-Built Documents.
- B. Preparation of originals and copies of the Preliminary Documents, Construction Documents and As-Built Documents.
- C. Fees for plan review by Landlord and local governmental authorities.
- D. Such other improvements as Landlord shall require per the Lease to bring the Premises into first-class condition based upon Landlord's reasonable standards of appearance, materials, specifications, design criteria and Landlord Approved Final Plans for the Center, as well as that part of the Center in which the Premises are located.

LANDLORD'S WORK DEFINED

General

Landlord's Work Defined. "Landlord's Work" means the work, if any, which Landlord is expressly obligated to undertake in accordance with the Lease. Landlord shall have no obligation to improve, remodel, alter or otherwise modify or prepare the Premises for Tenant's occupancy.

Center

Landlord or its predecessor-in-interest has constructed the Center, and the Building and other improvements upon the Center (exclusive of improvements constructed by or on behalf of each present and prior Occupant of the Center). Tenant has inspected the Center, the Building, the utilities, the types, quantities and qualities of the Utilities and the other systems and Tenant has found the same to be suitable, sufficient and in acceptable condition for the purpose of Tenant conducting the Permitted Use upon the Premises. Landlord shall have no obligation to undertake any work or furnish any additional materials upon any part of the Center or provide any additional utilities or other systems for the benefit of the Premises.

For the purpose of all Tenant Criteria Manuals, all references to Preliminary/Construction "Plans" are considered the same as Preliminary/Construction "Documents".